



### PLAN 1- SOUTH FACING





# PLAN 1-SOUTH

LAND AREA(20'0"x47'0") : 940 sq.ft

LAND COST (940x2280/-) : 21,43,200/-

PLINTH AREA : 629 sq.ft

G.FL CONST. RATE (629x2430/-):15,28,470/-

HEADROOM CHARGE : 75,000/-

HOUSE RATE: 37,46,670/-

REGISTRATION, PLAN APPROVAL, E.B(III PHASE), DRAINAGE WORK, R.O WATER, HOUSE TAX

EXTRA COST: 2,58,500/-

TOTAL VALUE ₹ 40,05,170/-



#### PLAN 2-SOUTH FACING



#### PLAN 2-SOUTH FACING





### PLAN 2-SOUTH

LAND AREA (22'0"x47'0") : 1034 sq.ft
LAND COST (1034x2280/-) : 23,57,520/PLINTH AREA : 740 sq.ft
G.FL CONST. RATE (740x2430/-): 17,98,200/HEADROOM CHARGE : 75,000/-

HOUSE RATE: 42,30,720/-

REGISTRATION, PLAN APPROVAL, E.B(III PHASE), DRAINAGE WORK, R.O. WATER, HOUSE TAX

EXTRA COST: 2,84,350/-

TOTAL VALUE \$ 45.15.070

### PLAN 2-SOUTH

LAND AREA (23'0"x47'0") : 1081 sq.ft
LAND COST (1081x2280/-) : 24,64,680/PLINTH AREA : 740 sq.ft
G.FL CONST. RATE (740x2430/-): 17,98,200/HEADROOM CHARGE : 75,000/COMPOUND WALL : 51,615/(37'0"x4'6"X310/-)

HOUSE RATE: 43,89,495/

REGISTRATION, PLAN APPROVAL, E.B(III PHASE), DRAINAGE WORK, R.O. WATER, HOUSE TAX

EXTRA COST: 2,97,275/-

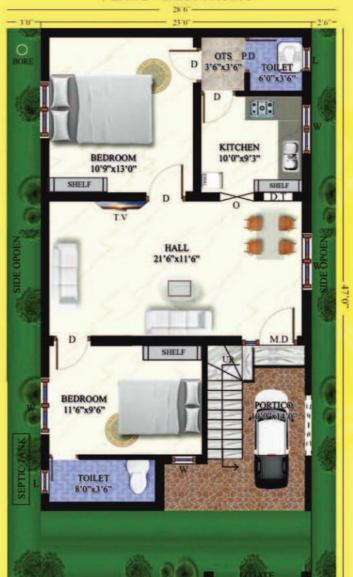
TOTAL VALUE \$ 46,86,770/



#### PLAN 2 - WEST FACING



### PLAN 2 - WEST FACING





### PLAN 2-WEST

LAND AREA (22'0"x62'0") : 1364 sq.ft LAND COST (1364 x 2280/-) : 31,09,920/-PLINTH AREA : 842 sq.ft G.FL CONST. RATE (842x2430/-): 20,46,060/-

HEADROOM CHARGE : 75,000/-COMPOUND WALL : 80,910/-

(58'0"x4'6"x310/-)

HOUSE RATE: 53,11,890/

REGISTRATION, PLAN APPROVAL, E.B(III PHASE) DRAINAGE WORK, R.O WATER, HOUSE TAX

EXTRA COST: 3,75,100/-

TOTAL VALUE \$ 56,86,990/

### PLAN 2-WEST

TAND AREA (28'6"x62'0") : 1767 sq.ft LAND COST (1767x2280/-) : 40,28,760/

PLINTH AREA : 943 sq.ft

G.FL CONST. RATE (943x2430/-): 22,91,490/-

HEADROOM CHARGE : 75,000/-COMPOUND WALL : 1,05,322/-

(75'6"x4'6"x310/-)

HOUSE RATE: 65,00,572/

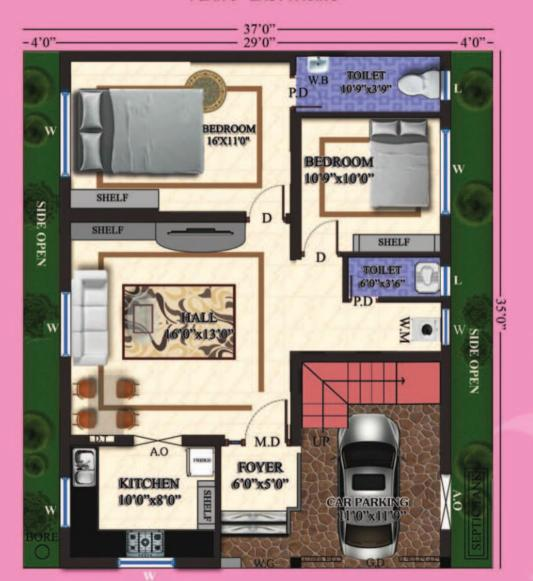
REGISTRATION, PLAN APPROVAL, E.B(III PHASE), DRAINAGE WORK, R.O WATER, HOUSE TAX

EXTRA COST: 4,85,925/-

OTAL VALUE \$69,86.491/



### PLAN 3 - EAST FACING





### PLAN 3-EAST

LAND AREA (50'0"x47'0") : 2350 sq.ft

LAND COST (2350x2280/-) : 53,58,000/-

PLINTH AREA : 1015 sq.ft

G.FL CONST. RATE (1015x2430/-): 24,66,450/-

HEADROOM CHARGE : 75,000/-

COMPOUND WALL : 54,405/-

(39'0"x4'6"x310/-)

HOUSE RATE: 79,53,855/-

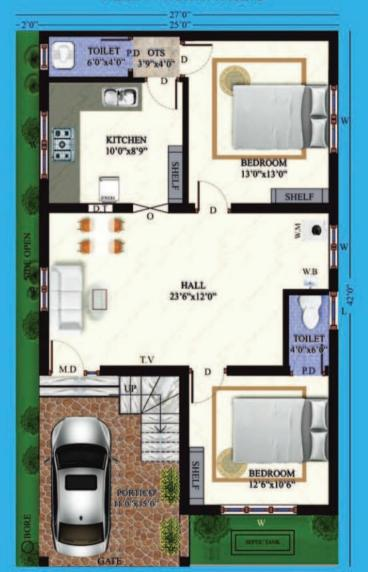
REGISTRATION, PLAN APPROVAL, E.B(III PHASE), DRAINAGE WORK, R.O WATER, HOUSE TAX

EXTRA COST: 6,46,250/-

TOTAL VALUE ₹ 86,00,105/-



### **PLAN 4 - NORTH FACING**





# PLAN 4-NORTH

LAND AREA (27'0"x52'0") : 1404 sq.ft

LAND COST (1404x2280/-) : 32,01,120/-

PLINTH AREA : 997 sq.ft

G.FL CONST. RATE (997x2430/-) : 24,22,710/-

HEADROOM CHARGE : 75,000/-

COMPOUND WALL : 21,274/-

(15'3"x4'6"x310/-)

HOUSE RATE: 57,20,104/-

REGISTRATION, PLAN APPROVAL, E.B(III PHASE), DRAINAGE WORK, R.O WATER, HOUSE TAX

EXTRA COST: 3,86,100/-

TOTAL VALUE: ₹61,06,204/-

PLAN - 5 GATEWAY
HOUSING (P) LTD.,



### **PLAN 5 - NORTH FACING**





# PLAN 5-NORTH

LAND AREA (50'0"x52'0") : 2600 sq.ft

LAND COST (2600x2280/-) : 59,28,000/-

PLINTH AREA : 1073 sq.ft

G.FL CONST. RATE (1073x2430/-): 26,07,390/-

HEADROOM CHARGE : 75,000/-

COMPOUND WALL : 1,07,415/-

(77'0"x4'6"x310/-)

HOUSE RATE: 87,17,805/-

REGISTRATION, PLAN APPROVAL, E.B(III PHASE), DRAINAGE WORK, R.O WATER, HOUSE TAX

EXTRA COST: 7,15,000/-

TOTAL VALUE: ₹94,32,805/-

# PLAN 6 - SOUTH FACING BEDROOM SHELF TOILET TO"x 3"6" P.D/V SERVICE BATH P.D/V W.B SHELF KITCHEN 10'6"X6'0" MIXCE HALL 10'6"x 10'0"

# PLAN 6- SOUTH

LAND AREA (15'0"x47'0") : 705 sq.ft

LAND COST (705x2280/-) : 16,07,400/-

PLINTH AREA : 444 sq.ft

G.FL CONST. RATE (444x2430/-) : 10,78,920/-

SEPARATE STAIRCASE : 65,000/-

HOUSE RATE: 27,51,320/-

REGISTRATION, PLAN APPROVAL, E.B(III PHASE), DRAINAGE WORK, R.O WATER, HOUSE TAX

EXTRA COST: 1,93,875/-

TOTAL VALUE ₹ 29,45,195/-

PLAN - 6








### **SPECIFICATIONS**

- Every House is designed according to vasthu.
- 2. R.C.C. framed structure with columns raised up to parapet wall, beams & slabs.
- Modular switches & 3 phase supply with phase selector. 3.
- Tasty bore water fitted with submersible motor. 4.
- Interior with washable birla wall putty with tractor emulsion and apex weather proof exterior emulsion. 5.
- 6. 2'x2' fully vertified tile flooring, glazed wall tiles up to 7' ht in toilet & bath with ISI made sanitary wares.
- Imported glow mould door with glass. 7.
- 8. UPVC Windows with square grill cum glass.
- Staircase anti skid tiles and Stainless Steel hand rail. 9.
- All rooms have Light Fittings. 10.
- 11. Separate Sintex water tank for each house.
- 12. Street Lights Provisions.
- 13. Concealed Electrical Wiring with ISI made Cables and Wires.
- 14. Spacious Parking Facilities for Vehicles.
- 15. Protected main gate with 24 hours security facility.
- 16. 1000 watts invertor for every house.
- 17. R0- water plant for each house.
- 18. T-Angle Provision.
- 19. Screen rod provision for all rooms.
- 20. T.V.Wall unit for hall.
- 21. Sill slab provides for all windows.
- 22. Rain water harvesting
- Housing loans available from all leading banks like 23.

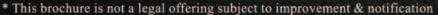

















### Contact us.,

 70
 94
 94 - 1000
 70
 94
 94 - 2000

 70
 94
 94 - 3000
 70
 94
 94 - 4000

gatewayhousing2004@gmail.com www.gateway.in

# Corporate Office Address,

